

0.8

0.6

0.4

0.2

0

JULY

SEPT

AUG

NOV

OCT

DEC

JAN

FEB

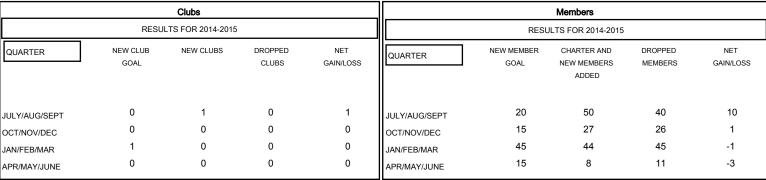
MAR

MONTHLY MEMBERSHIP PROGRESS REPORT

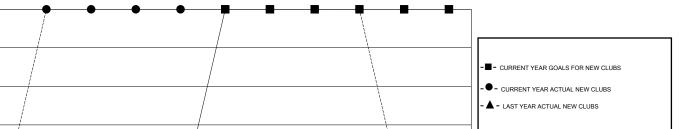
District 36 O

Results as of: 4/30/2015





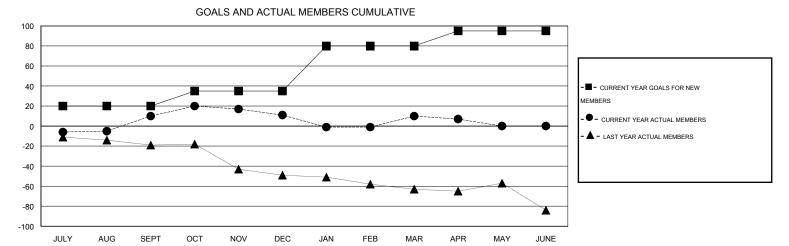
GOALS AND ACTUAL NEW CLUBS CUMULATIVE



APR

MAY

JUNE



DROPPED CLUBS: 0		28 CLUBS OF 46 ADDED 1 OR MORE NEW MEMBERS	GENDER DISTRIBUTION MALE 668 (59.91%)		
DROPPED MEMBERS			FEMALE	447 (40.09%)	
DECEASED	21	CLICK HERE FOR HEALTH			200
CLUB CANCELLED	0	ASSESSMENT DATA			220
OTHER	101		HEAD OF HOUSEHOLD 1		106
TOTAL	122		NON-HEAD OF HOUSEHOLD		114